Model 292

Kingston Low Flow Side Port Air Control Valve



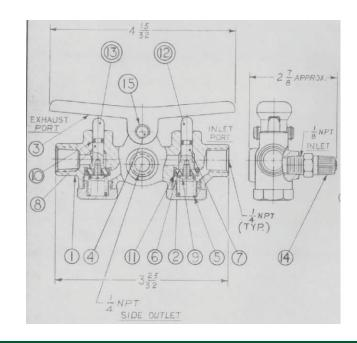
Features

- Double Brass Construction with Buna-N Seals
- Horizontal Side Port
- 1/8" Tank Valve, Providing a Second Means to Pressurize the Cylinder by Using a Tire Chuck Without Actuating the Lever
- Maximum Operating Pressure is 150 PSI
- Models 292-2 & 296-2 Designs Differ Only in the Position of the Cylinder Port.
- "Two-step" Valve Design for Operating Single Acting Cylinders

Model	Dimensions (inches)		Pressure Range	Approx. Shipping Wt.
	Height (A)	Width (B)	(PSIG)	Approx. Shipping Wt.
292	2-3/16"	3-25/32"	10-150	13 oz.

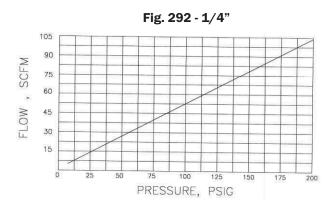
Materials

No.	Part Name	Materials
1	Body	Brass
2	Cap	Brass
3	Lever	Brass
4	Lever Pin	Leaded Steel
5	Spring	Music Wire
6	Disc	Buna "N"
7	Inlet Stem	Brass
8	Exhaust Stem	Brass
9	Disc Screw	Brass
10	"O" Ring	Buna "N"
11	Disc Cage	Brass
12	Inlet Stem Assembly	DTLS No. 6, 7, 9, 10, 11
13	Exhaust Stem Assembly	DTLS No. 6, 7, 9, 10, 11
14	Tank Valve	
15	Crescent Ring	Carbon Steel



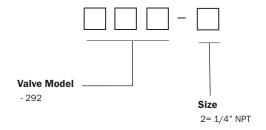
Kingston Model 292 Control Valve

Flow Capacity Information



Ordering Information

Kingston Control Valves Part Number Codes



Example: 292-2

Product Notes

Storm Manufacturing reserves all rights. Product specifications and designs are subject to change without notice.

The information contained herein by Storm Manufacturing Group (SMG) is provided in good faith and as a product guide only. Further, SMG makes no representation as to the completeness or accuracy of the information contained herein. Any person or persons using the information contained herein must exercise their own judgement and consider all local, regional, national and global safety standards in evaluating valve selection options. Final application design and integration of Kingston Products are the sole responsibility of the end user.

