

# **Model 112CSS**

ASME Code Safety Valve- Brass, Stainless Steel Ball



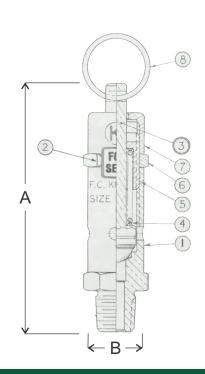
#### **Features**

- Precision Machined Hard Seat
- · Stainless Steel Ball & Spring
- Pull Ring for Manual Testing
- Available Sizes: 1/4" NPT, 3/8" NPT, & ½" NPT
- ASME Certified-Stamped UV + NB
- Registered in All Canadian Provinces & Territories
- Maximum Temperature 400°F
- Set Pressure Range 25-300 PSIG

Model	Inlet Size	Orifice	Dimen Height (A)	sions (inches) Hex (B)	Set Pressure Range (PSIG)	Approx. Ship Wt.	Max Temp. (°F)
112CSS	1/4" NPT	0.25	3-1/8"	3/4"		4 oz.	400 °F
	3/8" NPT	0.25	3-1/8"	3/4"	25-300	4 oz.	
	1/2" NPT	0.375	3-3/4"	7/8"		7 oz.	

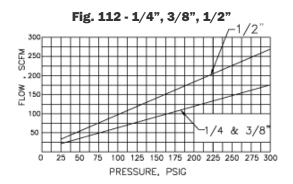
#### **Materials**

No.	Part Name	Materials
1	Body	Brass
2	Seal	Vinyl
3	Stem Assembly	Brass Stem, Stainless Steel Ball
4	Spring	Stainless Steel
5	Adjusting Screw	Brass
6	Lock Nut	Brass
7	Сар	Brass
8	Pull Ring	Stainless Steel



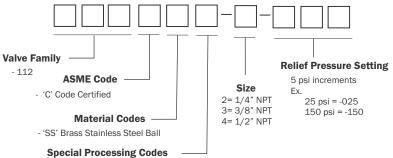
## **Kingston Model 112CSS** Safety Relief Valve

#### **Flow Capacity Information**



#### **Ordering Information**

### Kingston Side Outlet Relief Valve Part Number Codes



- 'X' Oxygen Processing

- 'P' Steam Certified, if available

SET PRESSURE		CAPACITY	SET PRESSURE	STAMPED CAPACITY		
psi	1/4, 3/8		psi	1/4, 3/8		
25	21.5	33	165	100	153	
30	24	37	170	103	157	
35	27	41	175	106	162	
40	30	46	180	108	166	
45	33	50	185	111	170	
50	36	54	190	114	174	
55	38	59	195	117	179	
60	41	63	200	120	183	
65	44	67	205	123	187	
70	47	72	210	125	192	
75	50	76	215	128	196	
80	52	80	220	131	200	
85	55	84	225	134	205	
90	58	89	230	137	209	
95	61	93	235	139	213	
100	64	97	240	142	217	
105	66	102	245	145	222	
110	69	106	250	148	226	
115	72	110	255	151	230	
120	75	114	260	153	235	
125	78	119	265	156	239	
130	80	123	270	159	243	
135	83	127	275	162	247	
140	86	132	280	165	252	
145	89	136	285	167	256	
150	92	140	290	170	260	
155	94	144	295	173	265	
160	97	148	300	176	269	

#### **Product Notes**

All Kingston Safety Valves are manufactured under a quality control system accepted by the National Board of Boiler and Pressure Vessel inspectors. Code valves are capacity certified by the National Board, manufactured in accordance with ASME Code, set and sealed at the factory.

Set pressure can deviate from the marked by  $\pm$  2 psig at or below 70 psig set pressures and  $\pm$  3% psig above 70 psig.

Factory standard seat tightness for hard seat valves: no audible leakage at 20% below nameplate set. It is normal for spring-operated safety valves to exhibit leakage or simmer/warn, as the system operating pressure approaches the set pressure. For hard seat valves this is typically occurs at pressure at or above 80% of nameplate set pressure.

At very low set pressure (20 psig and below), the ratio of the downward spring force as compared to the upward pressure force is very small. In these cases it may be impossible to achieve seat tightness.

Soft seat valves will typically provide a higher degree of seat tightness than metal, hard seats. Factory standard seat tightness does not ensure bubble-tight seal regardless of material. Storm Manufacturing reserves all rights. Product specifications are subject to change without notice.

The information contained herein by Storm Manufacturing Group (SMG) is provided in good faith and as a product guide only. Further, SMG makes no representation as to the completeness or accuracy of the information contained herein. Any person or persons using the information contained herein must exercise their own judgement and consider all local, regional, national and global safety standards in evaluating valve selection options. Final application design and integration of Kingston Products are the sole responsibility of the end user.

